

BRILLIANT WHITE PLUS WHOLE BEAN COFFEE SYSTEM

CVA 4062 BRWS+









FEATURES

9 custom user profiles

Whole bean system

State-of-the-art Navitronic™ controls

Two dispensing spouts

Programmable cup sizes

Programmable languages

Adjustable grind setting

Integrated frothing technology

Delay start / stop function

Automatic rinse and cleaning programs

Interior water reservoir (2.43 qt)

Insulated milk flask in chrome finish cools milk for up to 8 hours

INCLUDED ACCESSORIE	S
---------------------	---

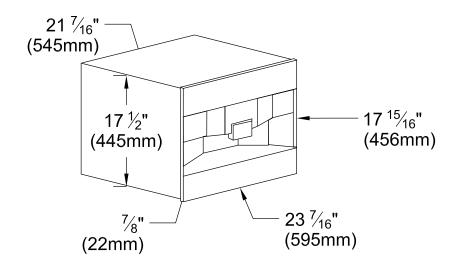
Cleaning agent

SPECIFICATIONS Product — Item 29406290USA 217/16" (545mm) Overall Width — excluding fascia 217/16" (545mm) Overall Height 171/2" (445mm) Overall Depth 181/8" (460mm) Depth with Door Open 411/2" (1054mm) Overall Fascia Dimensions 237/16" (595mm) W x 1715/16"(456mm) H x 7/8" (22mm) Thick Built-In Minimum Cabinet Width 211/16" — 223/8" (560-568mm)
Overall Height 17½" (445mm) Overall Depth 18½" (460mm) Depth with Door Open 41½" (1054mm) Overall Fascia Dimensions 23½% (595mm) W x 17½% (456mm) H x ½% (22mm) Thick Built-In 322mm) Thick
Overall Depth 18¹/₅" (460mm) Depth with Door Open 41¹/₂" (1054mm) Overall Fascia Dimensions 23²/₁₅" (595mm) W x 17¹⁵/₁₅" (456mm) H x ²/₅" (22mm) Thick Built-In 323²/₃•" (22mm) Thick
Depth with Door Open 41¹/₂" (1054mm) Overall Fascia Dimensions 23²/₁6" (595mm) W x 17¹⁵/₁6"(456mm) H x ²/₅" (22mm) Thick Built-In X ²/₅" (22mm) Thick
Overall Fascia Dimensions $ 23^{7}/_{16}" (595mm) \text{ W x } 17^{15}/_{16}" (456mm) \text{ H} $ $ \text{x } 7/_{8}" (22mm) \text{ Thick} $ Built-In
Overall Fascia Dimensions x 7/8" (22mm) Thick Built-In
· · · · ·
Minimum Cabinet Width 211/16" — 223/8" (560-568mm)
Minimum Cabinet Height 17 ⁵ / ₈ " — 17 ³ / ₄ " (448-451mm)
Minimum Cabinet Depth 221/16" min (560mm)
Minimum Base Support 62 lbs
Additional Cut-outs Required No
Electrical
Electrical Requirements 120 V, AC, 60hz 15 amps
Power Cord Moled plug, 120 V, 5 ft. power cord
Cut Out for Power Cord Min. 3" square
Electrical Rating 1.2 kW (120 V)
Total Amps on 120v
Shipping
Shipping Weight 70 lbs
Shipping Dimensions 23 ⁵ / ₈ " W x 22 ¹ / ₁₆ " H x 26" L
Support
Call 800.843.7231
20/20 [♣] 2020technologies.com

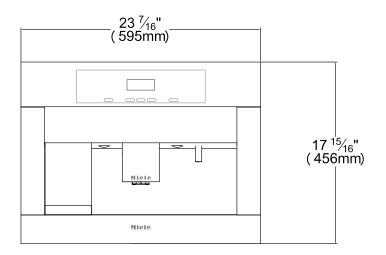


PRODUCT VIEWS

Isometric View



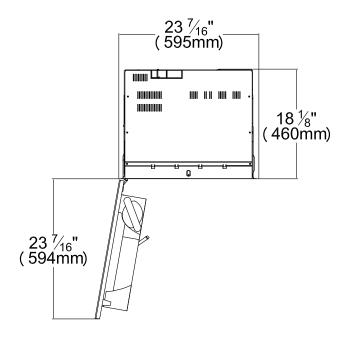
Front View



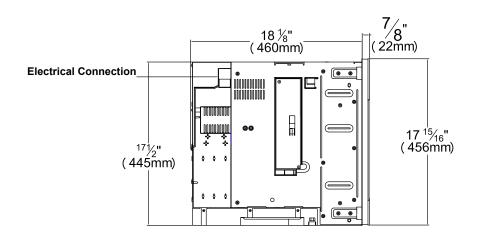


PRODUCT VIEWS

Top View



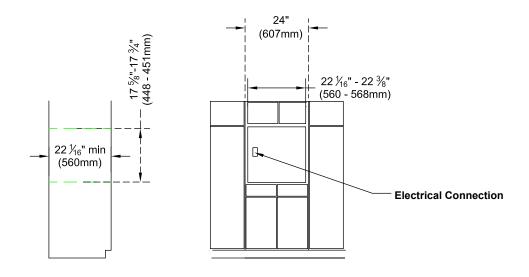
Side View





INSTALLATION SPECIFICATIONS

Wall Cabinet Installation



Wall Mount Stacked Installation

