



PureLine Speed Oven H 6800 BM





H 6800 BM Features:

- M Touch controls are both easy to operate and navigate. An intuitive swipe of the screen will quickly lead you to your desired selection
- 19 operating modes
- Rapid Preheat
- Roast probe for perfect roasting results
- MasterChef menu offers over 100 food types to cook to perfection
- Favorites up to 20 recipes
- 1,000 watt microwave
- Popcorn button
- Minute Plus button time and power individually programmable
- PerfectClean interior
- Timer
- Sabbath Program
- The simple yet sleek Silhouette handle seems to float enhancing its modern design lines



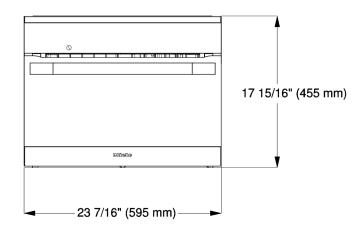
SPECIFICATIONS	
H 6800 BM - Item 22680054USA	
Overall Unit Width - Excluding Fascia Dimension	22¹/16" (560 mm)
Overall Unit Height - Excluding Fascia Dimension	17¹/₂" (445 mm)
Overall Unit Depth - Excluding Fascia Dimension	21 ⁵ / ₁₆ " (542 mm)
Oven Door Clearance	12 ⁵ / ₁₆ " (313 mm)
Overall Fascia Dimensions	23 ⁷ /16" (595 mm) W x 17 ¹⁵ /16" (455 mm) H x ⁷ /6" (23 mm) D
Built-In	
Minimum Cabinet Opening Width	22¹/16" (561 mm)
Minimum Cabinet Opening Depth	21 ⁵ /8" (550 mm)
Minimum Cabinet Opening Height	17³/₄" (450 mm)
Minimum Base Support	125 lbs
Electrical	
Electrical Requirements*	120/208-240V, 60Hz, Min, 20A - Max. 30A
Power Cord	Molded NEMA 14-30 plug, 6 ft. (1.8 m)
Electrical Rating	4kW (120/240V), 3kW (120/208V)
Shipping	
Shipping Weight	126 lbs
Shipping Dimensions	25⁵/₅" (727 mm) W x 24¹³/₁₅" (630 mm) H x 27" (686 mm) L
Support	
Call Miele	(800) 999-1360
Miele Website	∽thwww.mieleusa.com
20/20 Link	℃ ¹ 2020technologies.com

* Minimum branch circuit fuse rating should be 20 A and maximum fuse rating must not be greater than 30 A.

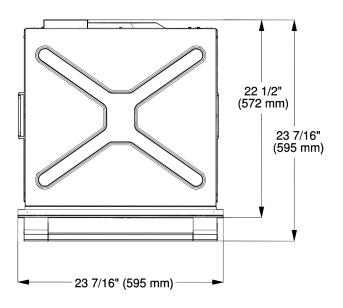


PRODUCT VIEWS

Front View



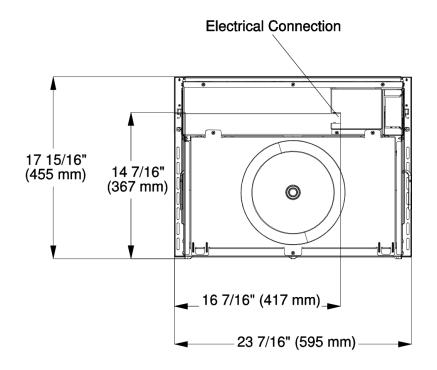
Top View



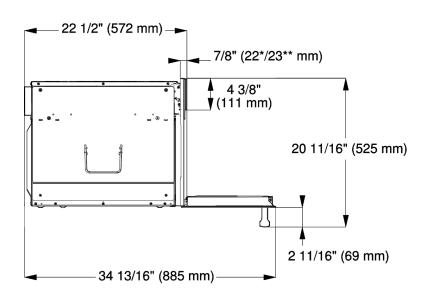


PRODUCT VIEWS

Rear View



Side View

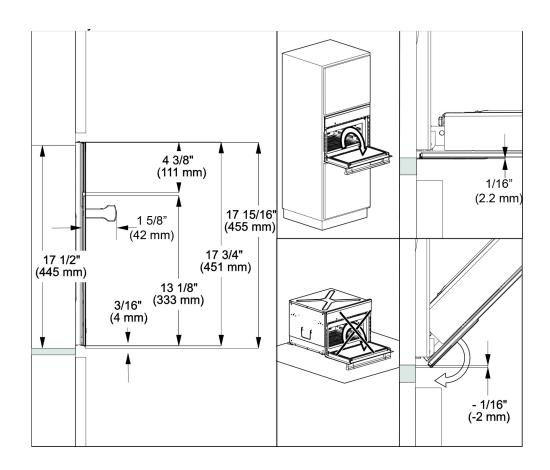


* Oven with glass front ** Oven with metal front



INSTALLATION SPECIFICATIONS

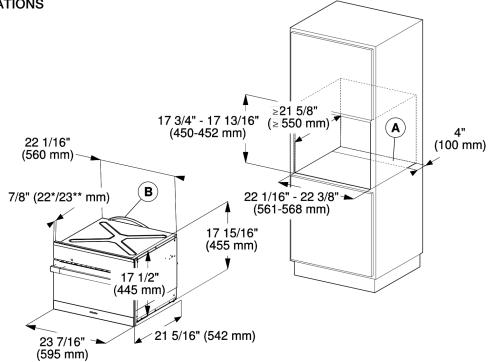
Door Swing Details





INSTALLATION SPECIFICATIONS

Install in Tall Cabinet

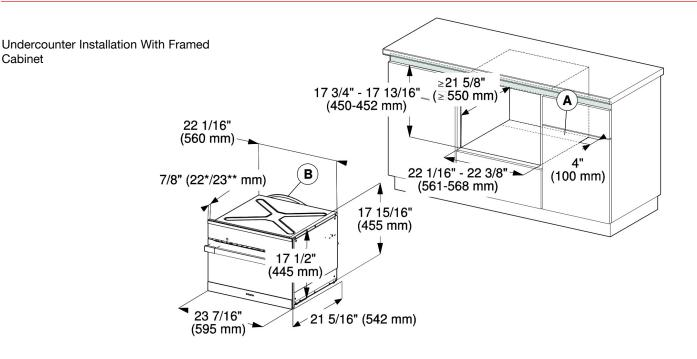


Cut-out (4" x 22" / 100 mm x 560 mm) in the bottom of the cabinet for power (\mathbf{A}) cord and ventilation

Oven with glass front ** Oven with metal front

B Power cord with plug

Cabinet



Cut-out (4" x 22" / 100 mm x 560 mm) in the bottom of the cabinet for power (\mathbf{A}) cord and ventilation

Oven with glass front

Oven with metal front

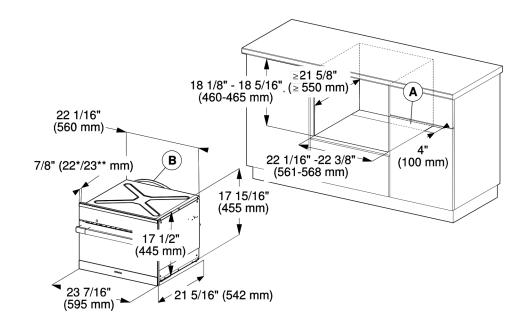
B Power cord with plug

PureLine Speed Oven H 6800 BM



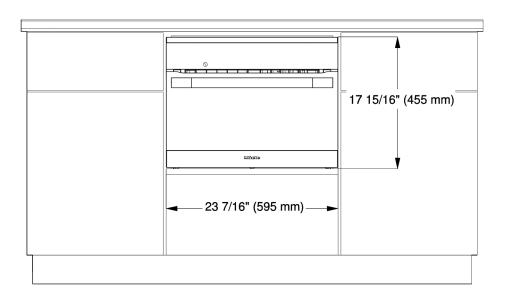
INSTALLATION SPECIFICATIONS

Undercounter Installation Against CounterTop



- Cut-out (4" x 22" / 100 mm x 560 mm) in the bottom of the cabinet for power cord and ventilation
- B Power cord with plug

Under Counter Install Against Counter Top Front View



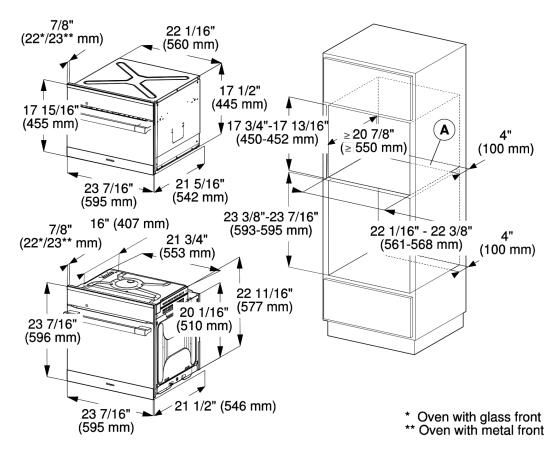
* Oven with glass front ** Oven with metal front

PureLine Speed Oven H 6800 BM



INSTALLATION SPECIFICATIONS

Stacked With 24 Inch Oven Installation

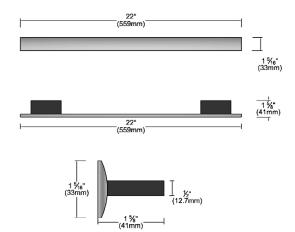


 Cut-out (4" x 22" / 100 mm x 560 mm) in the bottom of the cabinet for power cord and ventilation

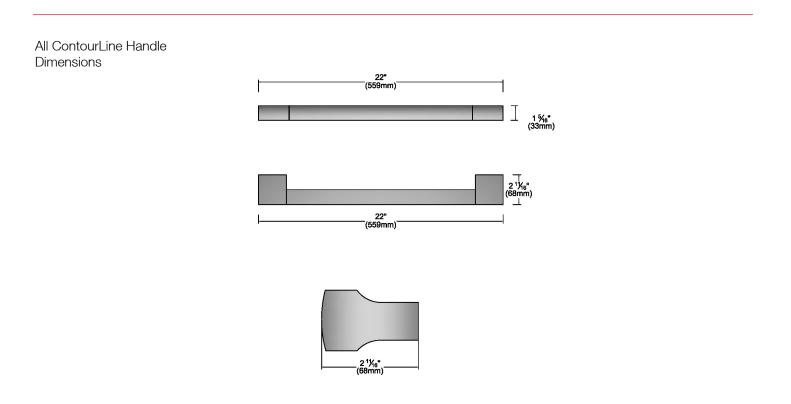


HANDLE DETAILS

All Miele Signature And PureLine Handle Dimensions



Please note hinges may require adjusting or replacing when changing from a ContourLine Handle to a Pureline or Miele Signature handle.



Please note hinges may require adjusting or replacing when changing from a Pureline or Miele Signature handle to a ContourLine Handle.